


Shutters • Trim • Blocks & Utility Vents • Gable Vents • Roofing Accessories



beauty lies in the details

## the little things

















On the cover: Raised Panel Shutters, Black (002) 9" Flat Panel Window Headers, White (001)

# We've built an entire company on getting them right.

At Mid-America, we believe that true beauty lies in the details. It's why we're so passionate about providing the best siding accessories in the business. And why we've designed them to be both durable and stunning. Because for us, a great home exterior starts with the finishing touches.

Through our versatile "system" approach, color coordination, and wide range of sizes and styles, we make it easy to find the perfect details to match and accentuate any home. And since we design them all to mount directly onto any new or existing siding, they're as easy on contractors as they are on the eyes.

For all these reasons, we've long been recognized as the leading manufacturer of siding accessories. And why we create products that result in striking first impressions.



Louver Shutters	8-9
Raised Panel Shutters	
Board-N-Batten™Shutters	
Shutter Accessories	14
Trim	
Window Headers	16-19
Door Surrounds	
Dentil Trim	
Blocks & Utility Vents	
Standard Mount Blocks	24-27
Standard Utility Vents	28-31
SturdiMount <sup>™</sup>	32-33
Water Management	.34-35
Insulated	36-37
UL® Electrical Products	38-39
Gable Vents	.40-43
Poofing Accessories	11 15

**Color Program**......46-47

Shutters and siding are the most visible parts of any home exterior. Which makes finding the perfect color combination for the two so pivotal.

It's why at Mid-America, we offer an industry-leading color palette. Our shutters come in a variety of colors, making it easy to complement any home's siding.

And because home exteriors are more than just shutters and siding, we also offer our accessories in a variety of colors. It's the perfect way to give any home that beautiful, customized look.

Raised Panel Shutters, Classic Blue (036), Forest Green (028), and Wineberry (078) • 6" Flat Panel Window Headers with Keystone, White (001) Round Gable Vent, White (001)



## The Choice is Yours...

Nothing brings a home's exterior to life like gorgeous shutters. They not only complement a home's windows, they also provide another dimension of beauty and vibrancy. That's why we offer two shutter categories to choose from.

First, our standard shutters. They come in all the most popular sizes and colors, making it easy to find a shutter that matches the needs of almost any project. But don't worry. If a project requires a more personalized look, there's also our specialty shutters. They allow for customized styles, widths and lengths, making them perfect for those projects that need that special touch.



Specialty Louver-Panel Combination Shutters, Black (002) • 6" Flat Panel Window Headers, White (001)



Louver Shutters with Quarter Round Archtops Black (002)



Specialty Louver-Panel Combination Shutters Forest Green (028)



Standard Raised Panel Shutters, Black (002) • 6" Flat Panel Window Header, White (001 Flat Panel Door Surround with 6" Window Header, White (001) • Triangle Gable Vent, White (001)



Board-N-Batten 3-Board Spaced Shutter Wineberry (078) • 6" Window Headers, White (001) • Rectangle Gable Vent, White (001)

Louver Shutters, Wicker (023)

## **louver shutters**

With crisp angles and lines, these shutters provide a timeless look which perfectly complements both historically-inspired and contemporary architecture.

#### Standard

Available in 16 colors: 001, 002, 004, 008, 009, 010, 018, 023, 027, 028, 036, 078, 117, 122, 166, 167, and paintable (030).

Shutters can be produced in any color that Mid-America manufactures. For more information, see page 46.

Shutters 43" and under receive an 8 pack of Shutter-Loks®. Shutters over 47" receive 12 pack of Shutter-Loks®.



#### Width

Length	12"	14-1/2"
25"	00 01 1225 ***	00 01 1425 ***
31"	00 01 1231 ***	00 01 1431 ***
36"	00 01 1236 ***	00 01 1436 ***
39"	00 01 1239 ***	00 01 1439 ***
43"	00 01 1243 ***	00 01 1443 ***
48"	00 01 1248 ***	00 01 1448 ***
52"	00 01 1252 ***	00 01 1452 ***
55"	00 01 1255 ***	00 01 1455 ***
60"	00 01 1260 ***	00 01 1460 ***
64"	00 01 1264 ***	00 01 1464 ***
67"	00 01 1267 ***	00 01 1467 ***
72"	00 01 1272 ***	00 01 1472 ***
75"	00 01 1275 ***	00 01 1475 ***
80"	00 01 1280 ***	00 01 1480 ***

<sup>\*\*\*</sup> Indicates color numbers.

### Specialty

16 Colors: 001, 002, 004, 008, 009, 010, 018, 023, 027, 028, 036, 078,

117, 122, 166, 167, and paintable (030).

Widths: 9-1/4", 12", 14-1/2", 16-1/2", 18" (widths are nominal)

Lengths: 1/4" increments (lengths are nominal)

L1 – L6 18" to 144" / LP1, LP2 – 22" to 110" Specialty shutters receive a 12 pack of Shutter-Loks®.

Specialty Shutters are non-returnable.



**L1** Cathedral Top Center Mullion



**L2** Straight Top Center Mullion



Offset Mullion

\*Measurement from top of shutter to top of mullion necessary. In full inch increments only.



**L4** \*Straight Top Offset Mullion



**L5** Cathedral Top All Louver



**L6** Straight Top All Louver



**LP1**Louver/Panel
Cathedral Top



Louver/Panel Straight Top

aised Panel Shutters, Wineberry (078) • Round Gable Vent, White (001)

25" offset

from top

to top.

## raised panel shutters

With detailed depth and simple elegance, these shutters offer a handsome look that adds warmth to a range of home styles.

#### Standard

Available in 16 colors: 001, 002, 004, 008, 009, 010, 018, 023, 027, 028, 036, 078, 117, 122, 166, 167, and paintable (030).

Shutters can be produced in any color that Mid-America manufactures. For more information, see page 46.

Shutters 43" and under receive an 8 pack of Shutter-Loks®. Shutters over 46" receive 12 pack of Shutter-Loks®.






Cottage Style (67" Only)

#### Width

Length	12"	14-3/4"
31"	00 02 1231 ***	00 02 1431 ***
35"	00 02 1235 ***	00 02 1435 ***
39"	00 02 1239 ***	00 02 1439 ***
43"	00 02 1243 ***	00 02 1443 ***
47"	00 02 1247 ***	00 02 1447 ***
51"	00 02 1251 ***	00 02 1451 ***
55"	00 02 1255 ***	00 02 1455 ***
59"	00 02 1259 ***	00 02 1459 ***
63"	00 02 1263 ***	00 02 1463 ***
67"	00 02 1267 ***	00 02 1467 ***
67"	00 02 6712 *** cottage style	00 02 6714 ***
71"	00 02 1271 ***	00 02 1471 ***
75"	00 02 1275 ***	00 02 1475 ***
80"	00 02 1280 ***	00 02 1480 ***

<sup>\*\*\*</sup> Indicates color numbers.





Raised Panel Shutters, Forest Green (028) • 6" Flat Panel Window Headers, White (001)

### Specialty

16 Colors: 001, 002, 004, 008, 009, 010, 018, 023, 027, 028, 036, 078,

117, 122, 166, 167, and paintable (030).

Widths: 9-1/4", 12", 14-1/2", 16-1/2", 18" (widths are nominal)

Lengths: ¼" increments (lengths are nominal) Maximum length of one

panel section is 50" without top, center, or bottom.

P1– 18"-55" / P2, P3 – 22"-110" P4, P5, P6 – 33"-144" / LP1, LP2– 22" to 110"

Specialty shutters receive a 12 pack of Shutter-Loks®.

#### Specialty Shutters are non-returnable.



One Panel

P2 2 Panels Equal



of mullion necessary. 6" minimum panel length. (not including top, bottom or center rails).

\*Measurement from top of shutter to top







3 Panels

Small Center

panel length. (not including top, bottom or center rails).

6" minimum



3 Panels Small Top







LP2 Louver/Panel Straight Top

## board-n-batten™ shutters

With rich, Old-World character, these shutters are extremely versatile, providing a traditional, colorful accent that complements a range of architectural styles and exterior materials.



2-Board and 3-Board Spaced Board-N-Batten Shutters, Wineberry (078)

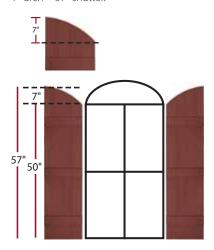
#### Standard

Available in 16 colors: 001, 002, 004, 008, 009, 010, 018, 023, 027, 028, 036, 078, 117, 122, 166, 167, and paintable (030).

Shutters under 55" in length will have 2 cross battens. Shutters 55" and over will have 3 cross battens. Lengths and widths are nominal.

Packaged Boxed pairs with 12 screws.

When ordering 4-Board Joined with Arch Top shutters add 7" to the window opening height to determine total shutter height. For example: 50" high window opening + 7" arch = 57" shutter.





Length	12" Width 3-Board Spaced	14" Width 4-Board Joined
31"	00 03 1231***	00 03 1431***
35"	00 03 1235***	00 03 1435***
39"	00 03 1239***	00 03 1439***
43"	00 03 1243***	00 03 1443***
47"	00 03 1247***	00 03 1447***
51"	00 03 1251***	00 03 1451***
55"	00 03 1255***	00 03 1455***
59"	00 03 1259*** ‡	00 03 1459*** ‡
63"	00 03 1263***	00 03 1463*** ‡
67"	00 03 1267***	00 03 1467***
71"	00 03 1271***	00 03 1471*** ‡
75"	00 03 1275***	00 03 1475***
80"	00 03 1280***	00 03 1480***


<sup>\*\*\*</sup> Indicates color numbers



Total length includes arch top

4-Board Joi	ned w/Arch Top
14" x 45"	00 33 1445***
14" x 49"	00 33 1449***
14" x 53"	00 33 1453***
14" x 57"	00 33 1457***
14" x 61"	00 33 1461***
14" x 65"	00 33 1465***
14" x 69"	00 33 1469***
14" x 73"	00 33 1473***
14" x 77"	00 33 1477***
14" x 81"	00 33 1481***
14" x 85"	00 33 1485***
14" x 89"	00 33 1489***
14" x 94"	00 33 1494***

<sup>‡ 1-</sup>piece molded shutter



maximum height 94"

## Specialty

16 Colors: 001, 002, 004, 008, 009, 010, 018, 023, 027, 028, 036, 078, 117, 122, 166, 167, and paintable (030).

Lengths: 18" to 144" in 1/4" increments. Lengths are nominal. Shutters under 55" in length will have two cross battens. Shutters 55" and over will have three cross battens.

Style J4-A is only available in lengths from 45" to 94" (in 1/4" increments)

Packaged in boxed pairs with 12 screws.


Specialty Shutters are non-returnable.





**S2** 

7-3/4" - Two Board





MidAmericaComponents.com — 800.521.8486

## **SHUTTER ACCESSORIES**

### **Shutter Tops**

16 Colors 001, 002, 004, 008, 009, 010, 018, 023, 027, 028, 036, 078, 117, 122, 166, 167 and paintable (030).

Packaged Boxed pairs with clips.



Quarter Round Arch Top Raised Panel



Quarter Round Arch Top Solid



Quarter Round Arch Top Open Louver



6" Elliptical Arch Top



Transom Top Add-On

Product	Size	Item #	Packaged	Use With
Quarter Round Arch Top	14-3/4" Raised Panel	00 97 0003 ***	Boxed pair with clips.	14-3/4" Standard Raised Panel Shutter only
Quarter Round Arch Top	12" Raised Panel	00 97 1200 ***	Boxed pair with clips.	12" Standard Raised Panel Shutter only
Quarter Round Arch Top	14-1/2" Solid	00 97 0004 ***	Boxed pair with clips.	14-1/2" Standard Louver Shutter only
Quarter Round Arch Top	14-1/2" x 17" Louver	00 97 0002 ***	Boxed pair with clips.	14-1/2" Standard Louver Shutter only
6" Elliptical	14-3/4" x 6"	00 97 0601 ***	Boxed pair with clips.	14-3/4" Standard Raised Panel Shutter only
Transom Top	14-3/4" x 11-3/4"	00 97 1411 ***	Boxed pair with clips.	14-3/4" Standard Raised Panel Shutter only
Transom Top	12" x 12"	00 97 1211 ***	Boxed pair with clips.	12" Standard Raised Panel Shutter only

#### **Shutter Accessories**

















Shutter-Lok

Decorative Hinge and S-Hook

3" Painted Screws

Shutter Clip F

Ferrule Mini Shutters

Product	Packaged	Item #	Color
Shutter-Lok®	12 per bag	00 97 3012 ***	Shutter Colors & paintable (030)
Shutter-Lok®	10 pack (12 pack bags)	00 97 5010 ***	Shutter Colors & paintable (030)
Shutter-Lok®	50 pack (12 pack bags)	00 97 5050 ***	Shutter Colors & paintable (030)
Shutter-Lok® (Bulk)	1000 loose	00 97 3001 ***	Shutter Colors & paintable (030)
Decorative Hinge & S-Hook	4 Hinges, 2 Hooks/bag, 6 Bags/box	00 97 0642 002	Black
3" Painted Screws	12 per bag	00 97 2012 ***	Shutter Colors & paintable (030)
3" Painted Screws (Bulk)	1000 loose pieces	00 61 1000 ***	Shutter Colors & paintable (030)
Shutter Clips ‡	12 per bag	00 61 2000 000	N/A
Ferrule	1 piece	00 97 3021 000	N/A
Ferrule	100 per box	00 97 3022 000	N/A
Louver Mini Shutters	3-5/8" x 11-5/8" - each	00 08 6495 ***	Shutter Colors
Panel Mini Shutters	3-5/8" x 11-5/8" - each	00 08 5496 ***	Shutter Colors
Mini Louver Shutter Kits	3-5/8" x 11-5/8" - box	00 08 6416 000	Shutter Colors
Mini Panel Shutter Kits	3-5/8" x 11-5/8" - box	00 08 5416 000	Shutter Colors

<sup>\*\*\*</sup> Indicates color numbers.

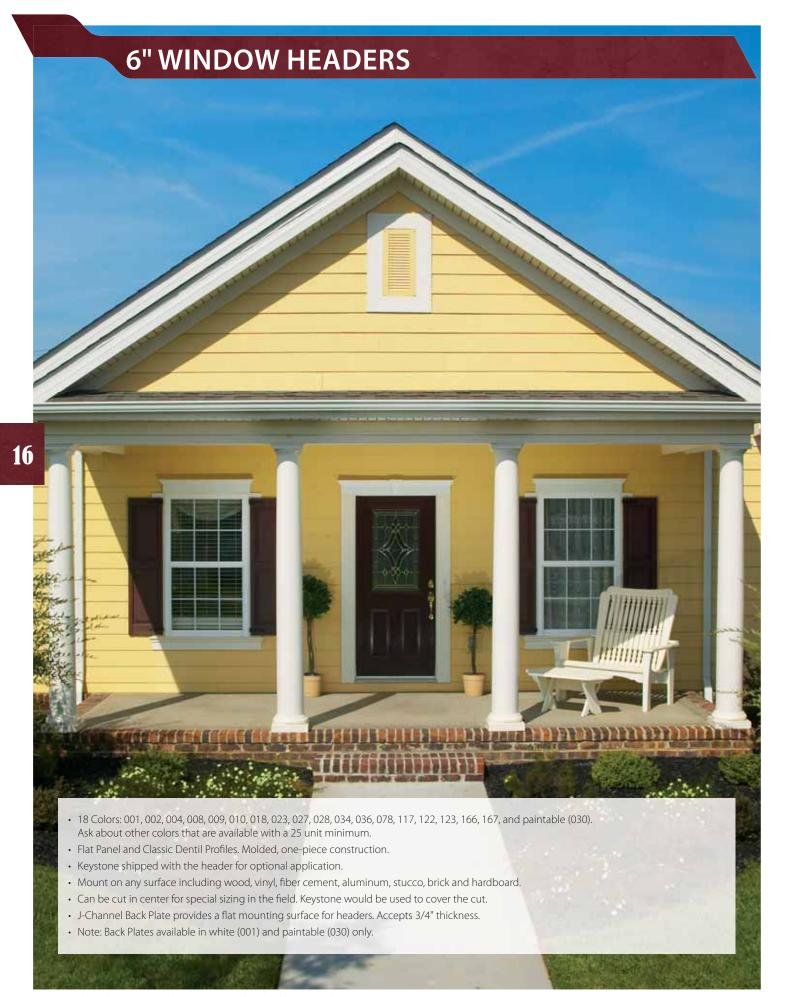
<sup>‡</sup>Not for use with Specialty Panel or Specialty Louver Shutters.



Triangle Gable Vent, White (001) • Raised Panel Shutters, Burgundy Red (027) • 6" Flat Panel Window Header with Keystone, White (001) • Door Surround with 6" Window Header, White (001)

## Distinction in the Details

Windows and doors may get all the attention. But it's our window headers, door surrounds and trim that truly draw the eye in, providing a depth and visual interest that give any home that finished look.



6" Flat Panel Window Headers, White (001) • Raised Panel Shutters, Bordeaux (167)



#### 6" Standard Headers

	ltem #	Top Width	<b>Bottom Width</b>	Top Depth	<b>Bottom Depth</b>	Height
33-5/8" Flat Panel	00 82 0633 ***	36-1/2"	33-5/8"	2-11/16"	1-1/4"	6"
33-5/8" Classic Dentil	00 81 0633 ***	36-1/2"	33-5/8"	2-11/16"	1-1/4"	6"
33-5/8" J-Channel Back Plate	00 83 0633 ***					
37-5/8" Flat Panel	00 82 0637 ***	40-1/2"	37-5/8"	2-11/16"	1-1/4"	6"
37-5/8" Classic Dentil	00 81 0637 ***	40-1/2"	37-5/8"	2-11/16"	1-1/4"	6"
37-5/8" J-Channel Back Plate	00 83 0637 ***					
43-5/8" Flat Panel	00 82 0643 ***	46-1/2"	43-5/8"	2-11/16"	1-1/4"	6"
43-5/8" Classic Dentil	00 81 0643 ***	46-1/2"	43-5/8"	2-11/16"	1-1/4"	6"
43-5/8" J-Channel Back Plate	00 83 0643 ***					
65-5/8" Flat Panel	00 82 0665 ***	68-1/2"	65-5/8"	2-11/16"	1-1/4"	6"
65-5/8" Classic Dentil	00 81 0665 ***	68-1/2"	65-5/8"	2-11/16"	1-1/4"	6"
65-5/8" J-Channel Back Plate	00 83 0665 ***					
73-5/8" Flat Panel	00 82 0673 ***	76-1/2"	73-5/8"	2-11/16"	1-1/4"	6"
73-5/8" Classic Dentil	00 81 0673 ***	76-1/2"	73-5/8"	2-11/16"	1-1/4"	6"
73-5/8" J-Channel Back Plate	00 83 0673 ***					

<sup>\*\*\*</sup> Indicates color numbers.

#### 6" Specialty Headers Specialty Headers are non-returnable.

#### Cut at the ends with End Caps welded in place

- Keystones included for optional installation.
- 6" Flat Panel or 6" Classic Dentil.
- Available in 1/4" increments from 24" 73".



#### Cut in center (shipped unassembled)

- Requires use of Keystone which is included.
- 6" Flat Panel or 6" Classic Dentil, cut in center.
- Available in 1/4" increments from 24" 144".



#### J-Channel Back Plate for Headers and Pilasters

- Provides a flat mounting surface for headers and pilasters.
- Built-in J-Channel helps prevent water penetration.
- Can be ordered in all standard and specialty header sizes.
- Pilaster Back Plate is 96" in length by 3/4" deep and can be cut to desired size.
- Back Plate must be ordered separately.
- Note: J-Channel Back Plates available in white (001) and paintable (030) only.







#### 9" Standard Headers

	Item #	Top Width	<b>Bottom Width</b>	Top Depth	<b>Bottom Depth</b>	Height
33-5/8" Flat Panel	00 82 0933 ***	37-7/8"	33-5/8"	3-3/4"	1-5/8"	9"
33-5/8" J-Channel Back Plate	00 84 0933 ***					
37-5/8" Flat Panel	00 82 0937 ***	41-7/8"	37-5/8"	3-3/4"	1-5/8"	9"
37-5/8" J-Channel Back Plate	00 84 0937 ***					
43-5/8" Flat Panel	00 82 0943 ***	47-7/8"	43-5/8"	3-3/4"	1-5/8"	9"
43-5/8" J-Channel Back Plate	00 84 0943 ***					
65-5/8" Flat Panel	00 82 0965 ***	69-7/8"	65-5/8"	3-3/4"	1-5/8"	9"
65-5/8" J-Channel Back Plate	00 84 0965 ***					
73-5/8" Flat Panel	00 82 0973 ***	77-7/8"	73-5/8"	3-3/4"	1-5/8"	9"
73-5/8" Classic Dentil	00 81 0973 ***	77-7/8"	73-5/8"	3-3/4"	1-5/8"	9"
73-5/8" J-Channel Back Plate	00 84 0973 ***					
128" Flat Panel	00 82 9128 ***	132-1/4"	128"	3-3/4"	1-5/8"	9"
128" J-Channel Back Plate	00 84 9128 ***					

<sup>\*\*\*</sup> Indicates color numbers.

#### 9" Specialty Headers Specialty Headers are non-returnable.

#### Cut at the ends with End Caps welded in place



- · Keystones included for optional installation.
- 9" Flat Panel, welded-on End Caps
- Available in 1/4" increments from 24" 123"



- Keystones included for optional installation.
- 9" Classic Dentil, welded-on End Caps
- Available in 1/4" increments from 24" 73"

#### Cut in center (shipped unassembled)



- · Requires use of Keystone which is included.
- 9" Flat Panel, cut in center
- Available in 1/4" increments from 24" 256"



- Requires use of Keystone which is included.
- 9" Classic Dentil, cut in center
- Available in 1/4" increments from 24" 144"

#### J-Channel Back Plate for Headers and Pilasters

- Provides a flat mounting surface for headers and pilasters.
- Built-in J-channel helps prevent water penetration.
- Can be ordered in all standard and specialty header sizes.
- Pilaster Back Plate is 96" in length by 3/4" deep and can be cut to desired size.
- J-Channel Back Plate provides a flat mounting surface for headers. Accepts 3/4" thickness.
- Back Plate must be ordered separately.
- Note: J-Channel Back Plates available in white (001) and paintable (030) only.



### **DOOR SURROUNDS**



#### Pilaster Kit used with 6" and 9" Headers

Headers sold separately, please see pages 17-19.

Item # 00 88 1111 \*\*\*

Kit includes 2 Pilasters with bases 2 bottom corners with bases 2 transition tops, 4 transition clips and mounting fasteners

- 18 colors: 001, 002, 004, 008, 009, 010, 018, 023, 027, 028, 034, 036, 078, 117, 122, 123, 166, 167, and paintable (030). Ask about other colors that are available with a 25 unit minimum.
- Note: Headers with welded on End Caps require modification in the field to fit flush with the Pilaster.
- Pilaster dimensions: 96" x 6-7/8" x 1-7/8"
- Accommodates extra tall openings up to 8-1/2 feet.
- · Includes mounting fasteners.
- Garage door surround with 6" Classic Dentil or Flat Panel header up to 144"
- Garage door surround with 9" Flat Panel header up to 256"

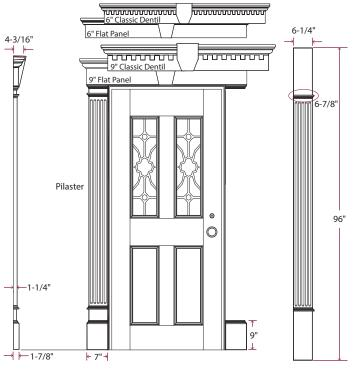
#### J-Channel Back Plate for Pilaster

Item # 00 83 2696 \*\*\* 2 per box

• Note: Back Plates only available in white (001) and paintable (030).



\*\*\* Indicates color numbers.



#### **Common Door Sizes:**

- 32" Door = 51-1/2" Header
- 36" Door = 55-1/2" Header
- 10' Door = 139-1/2" Header
- 16' Door = 211-1/2" Header

These overall dimensions assume: 4" for brick mold, 14" for pilasters, and 1-1/2" for transition pieces



Door Surround with 9" Flat Panel Window Header and Keystone, White (001) • Raised Panel Shutters, Midnight Blue (166)

## **DENTIL TRIM**

- 9 Colors: 001, 002, 008, 023, 028, 034, 078, 117, 123 and paintable (030). Also available in our full color offering with a 4-box minimum.
- No minimum required on corners or end caps.
- Packaged (8) 4 foot pieces per box.
- Installs easily and ensures a perfect custom fit.



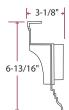
**Square Tooth Dentil Trim** Item # 00 09 0010 \*\*\*





Scalloped Tooth Dentil Trim Item # 00 09 0011 \*\*\*

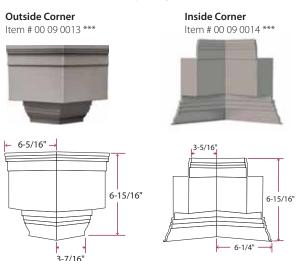






#### **Corner Blocks**

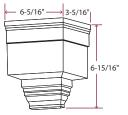
Corner with hardware sold separately.



#### **End Cap Kit**

One left and one right corner plus hardware. Item # 00 09 0012 \*\*\*







## The finishing touches.

Mounting blocks and utility vents serve a specific, utilitarian purpose.
But that doesn't mean they can't have elegance and design. With a wide variety of selections and colors to choose from, our blocks and vents match most manufacturers' siding colors, while also concealing cut edges for that finished look.





10 per box – Scalloped	00 03 0101 ***
1 per box – Scalloped	00 03 1101 ***
10 per box – Square	00 03 0102 ***
1 per box – Square	00 03 1102 ***
RECESSED JUMBO	
10 per box	00 03 2201 ***
1 per box	00 03 2211 ***
RECESSED MINI	
10 per box	00 03 0201 ***
1 per box	00 03 1201 ***
ARGE RECESSED MOUNT	
5 per box	00 03 2401 ***
1 per box	00 03 2411 ***
RECESSED SQUARE	
10 per box	00 03 0202 ***
1 per box	00 03 1202 ***
UMBO MOUNT	
10 per box	00 03 2701 ***
1 per box	00 03 2101 ***
SUPER JUMBO MOUNT	
4 per box – White (001) & Paintable (030)	00 03 2811 ***
1 per box – White (001) & Paintable (030)	00 03 1811 ***
1 per box – Colors	00 03 2801 ***
SLIM LINE	
10 per box	00 03 0103 ***
1 per box	00 03 1103 ***

<sup>\*\*\*</sup> Indicates color numbers.

#### Original MountMaster®



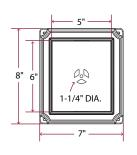




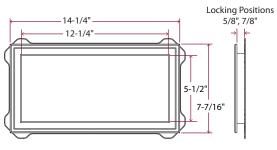




**Recessed Jumbo** 



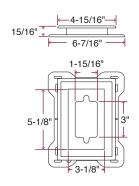


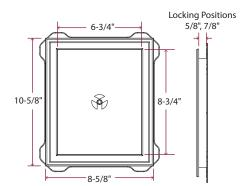


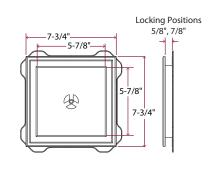


#### **Recessed Square**

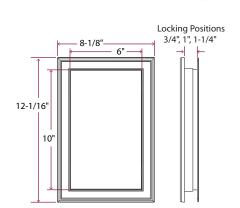






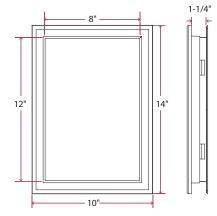






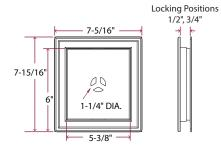
## Super Jumbo





#### Slim Line





## STANDARD MOUNT BLOCKS



10 per box 1 per box URFACEMASTER® FOR TRIPLE 3" SIDIN 10 per box 1 per box URFACEMASTER® FOR 4"-10" SIDING 10 per box 1 per box 1 per box PLIT BLOCK MINI	00 03 0502 *** 00 03 1502 ***  G  00 03 0503 ***  00 03 1503 ***  00 03 0504 ***  00 03 1504 ***
URFACEMASTER® FOR TRIPLE 3" SIDIN  10 per box  1 per box  URFACEMASTER® FOR 4"-10" SIDING  10 per box  1 per box	00 03 0503 *** 00 03 1503 *** 00 03 0504 ***
1 per box URFACEMASTER® FOR 4"-10" SIDING 10 per box 1 per box	00 03 1503 ***
URFACEMASTER® FOR 4"-10" SIDING  10 per box  1 per box	00 03 0504 ***
10 per box 1 per box	
1 per box	
'	00 03 1504 ***
PLIT BLOCK MINI	
10 per box	00 03 0401 **
1 per box	00 03 1401 ***
MINI MOUNT PRE-CUT	
10 per box	00 03 0403 ***
1 per box	00 03 1403 ***
ИINI	
10 per box	00 03 0402 ***
1 per box	00 03 1402 ***
METER BLOCK	
6 per box – White (001) & Paintable (030)	00 03 0930 **
1 per box – White (001) & Paintable (030)	00 03 0931 **
1 per box – Colors	00 03 0901 **
UMBO METER BLOCK	
4 per box – White (001) & Paintable (030)	00 03 2930 ***
1 per box – White (001) & Paintable (030)	00 03 2931 **
1 per box – Colors	00 03 2901 ***

<sup>\*\*\*</sup> Indicates color numbers.

Surface Master - Dutch Lap

Surface Master - Triple 3"

#### Surface Master - 4"-10"



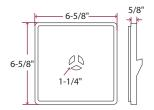


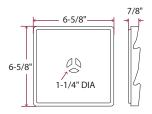


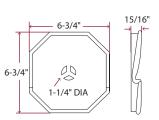


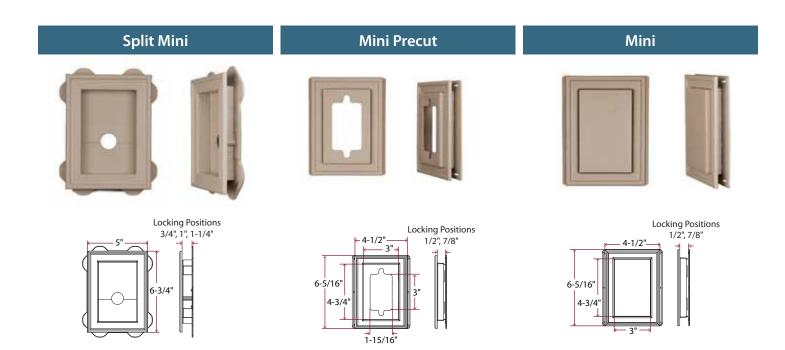








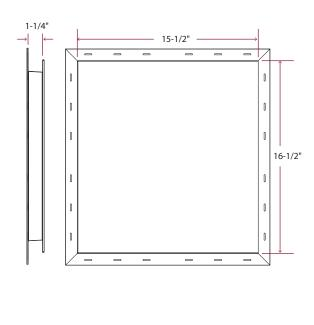


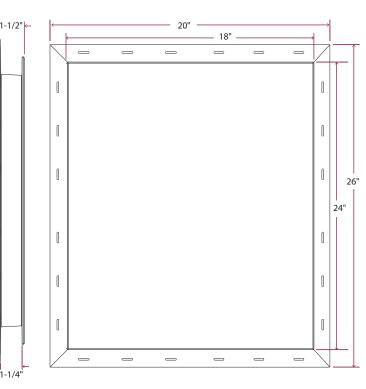














MASTER® EXHAUST VENT	
4 per box – Scalloped	00 03 0801 ***
1 per box – Scalloped	00 03 1801 ***
4 per box – Square	00 03 0802 ***
1 per box – Square	00 03 1802 ***
Small Animal Guard	00 98 0606 ***
MASTER® INTAKE / EXHAUST	VENT
1 per box	00 03 0807 ***
FOUNDATIONMASTER™ KIT - MOLDED SCREEN	-
10 per box	00 03 6400 ***
1 per box	00 03 6410 ***
FOUNDATIONMASTER™ KIT - GALVANIZED WIRE SCREEN	
10 per box	00 03 6409 ***
1 per box	00 03 6419 ***
***	

<sup>\*\*\*</sup> Indicates color numbers.

#### Master® Exhaust Vent

12 sq. in. net free ventilation area



28




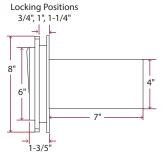




Optional Small Animal Guard. Use in place of the trim ring. Not for dryer vent.

Master® Exhaust Vent





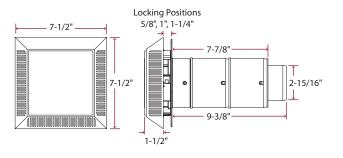
#### Master® Intake Exhaust Vent

Full fiberglass screen. (Not for use as a dryer or furnace vent.)
Adjustable vent tube adjusts from 1½" to 8"
and reduces from 4" to 3".

12 sq. in. net free ventilation area.







#### FoundationMaster™ Kit

#### **MOLDED SCREEN**

1/4" molded-in screen for insect protection.
50 sq. in. net free ventilation area.
Includes optional fixed louver.
For new construction or remodeling applications.




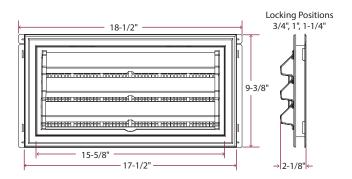


#### **GALVANIZED WIRE SCREEN**

1/4" kit with galvanized wire screen for insect protection.
50 sq. in. net free ventilation area.
Includes optional fixed louver.
For new construction or remodeling applications.







## STANDARD UTILITY VENTS

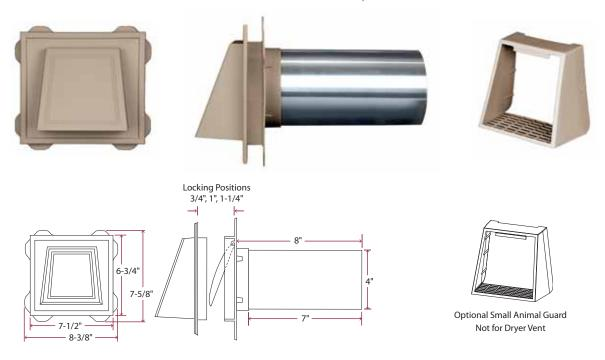


4" HOODED VENT	
4 per box – White (001) & Paintable (030)	00 03 0804 ***
1 per box – White (001) & Paintable (030)	00 03 1804 ***
1 per box – Colors	00 03 0805 ***
Wire Screen	00 98 0886 000
Small Animal Guard	00 98 0605 ***
6" HOODED VENT	
1 per box	00 03 0806 ***
8" HOODED VENT	
1 per box	00 03 0808 ***

<sup>\*\*\*</sup> Indicates color numbers.

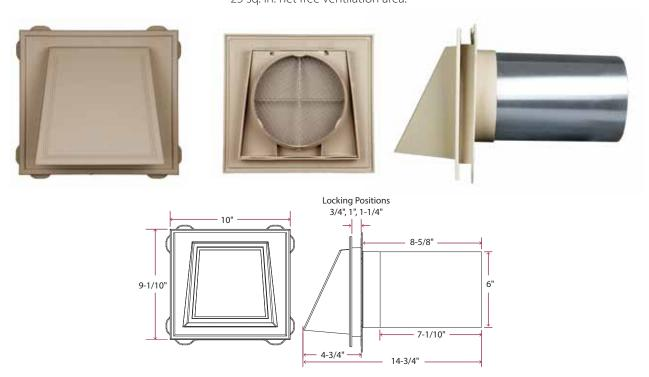
#### 4" Hooded Vent

Locking positions 3/4", 1", 1-1/4" 12 sq. in. net free ventilation area. Concealed exhaust flap.



#### 6" Hooded Vent

Concealed exhaust flap. Wire screen included. Includes 7" long aluminum tube. 25 sq. in. net free ventilation area.

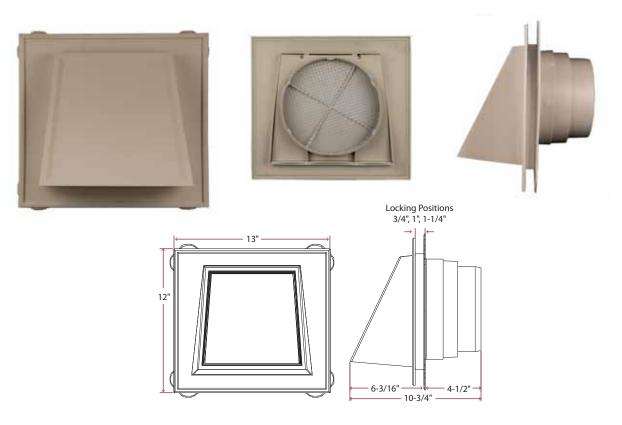


#### 8" Hooded Vent

Meets the increased air flow requirements of newer high efficiency HVAC Systems.

Can be installed with an 8" or 7" diameter tube (not included). Adapter for 7" diameter tube is included.

Concealed exhaust flap. Wire screen included. 48 sq. in. net free ventilation area.



MidAmericaComponents.com — 800.521.8486







For the beauty you want and the water protection you need, there's the SturdiMount fiber cement block manufactured using cellular PVC. Its engineered water management system maintains integrity with its innovative pre-flashed, pre-assembled design. The 12 color-matched colors provide a clean finished look you can't get anywhere else. And our new Trim White can be left white or painted.

Item # SMS68 **
Item # SMR68 **
Item # SMU811 **4
Item # SMU3811P4
Item # SMO815 **



#### **Split Mount**

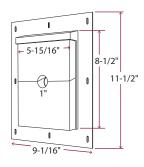
### Receptacle Mount

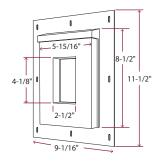
For spigots, gas lines, and door bells.

For electrical boxes.









#### **Universal Mount**

**Oversized Mount** 

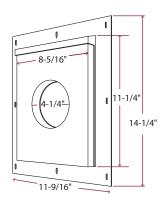
For standard lights and dryer vents.

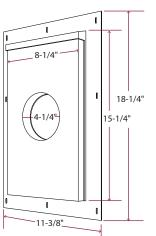
For coach lights.











## WATER MANAGEMENT BLOCKS



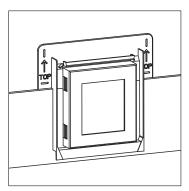
MOUNTMASTER® - WM	
10 per box	00 03 7101***
1 per box	00 03 7111***
JUMBO - WM	
10 per box	00 03 7701***
1 per box	00 03 7711***
4" HOODED VENT - WM	
4 per box – White (001) & Paintable (030)	00 03 7804***
1 per box – White (001) & Paintable (030)	00 03 7814***
1 per box - Colors	00 03 7805***
Small Animal Guard	00 98 0707 ***
Optional Wire Screen	00 98 0876 000
SPLIT BLOCK - WM	
10 per box	00 03 7401***
1 per box	00 03 7411***
HORIZONTAL RECESSED MOUNT - WM	
10 per box	00 03 7201***
1 per box	00 03 7211***

<sup>\*\*\*</sup> Indicates color numbers.

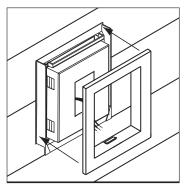
#### Our water management blocks are

designed with channels to divert water to the front face of siding, offering premier protection against damaging moisture. And with multiple locking positions, they're able to accommodate a variety of sidings.

- Available in all Mid-America colors.
- Small Animal Guard available in 001, 002, 023, 030
- Color molded through to prevent fading and cracking.
- Manufactured of polypropylene.



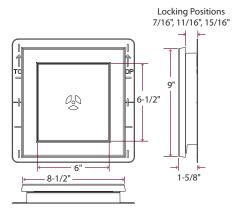
Water is diverted to the front face of the siding through the water management channel.



Trim ring locks in three positions: 7/16", 11/16", and 15/16".

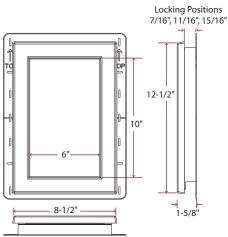
#### Original - WM





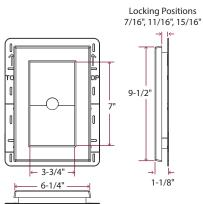
#### Jumbo - WM





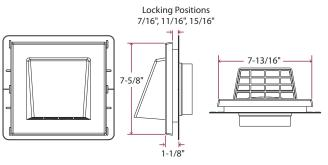
#### Split Block - WM





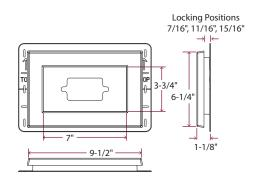
#### 4" Hooded Vent - WM





#### **Horizontal Recessed - WM**





## **BLOCKS AND VENTS FOR INSULATED SIDING**

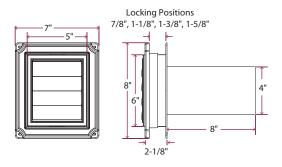


Sometimes, a standard mounting block just won't cut it. That's where our insulated siding blocks come in. Designed with extra depth in mind, this is where to turn when you're adding extra insulation to your siding.

#### Master®Exhaust Scalloped

Exhaust flaps stay closed when not in use. Includes 8" long aluminum tube (4" dia.). 12 sq. in. net free ventilation area



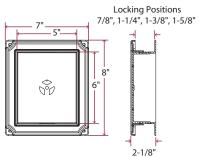


4 per box	00 03 5801 ***
1 per box	00 03 5811 ***
DRIGINAL MOUNTMASTER® SCALLOPED – INSULATED SIDING	
10 per box	00 03 5101 ***
1 per box	00 03 5111 ***
SPLIT BLOCK – INSULATED SIDING	
10 per box	00 03 5401 ***
1 per box	00 03 5411 ***
4" HOODED VENT – INSULATED SIDIN	NG
4 per box – White (001) & Paintable (030)	00 03 5804 ***
1 per box – White (001) & Paintable (030)	00 03 5814 ***
1 per box – Colors	00 03 5805 ***
1/4" Wire Screen	00980886000
IUMBO MOUNT – INSULATED SIDING	i
10 per box	00 03 5701 ***
1 per box	00 03 5711 ***

<sup>\*\*\*</sup> Indicates color numbers.

#### Original MountMaster® Scalloped

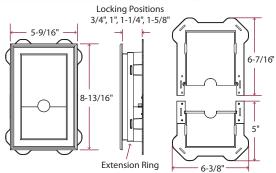




# **Split Block**

Ring and block split apart. Fits around existing pipes and wires.

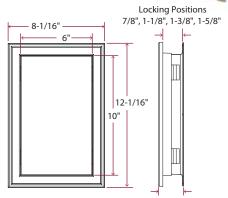




# **Jumbo Mount**


For coach lamps.

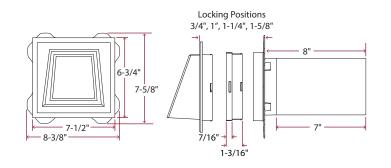




# 4" Hooded Vent

Concealed exhaust flap. Wire screen included. Includes 7" long aluminum tube. 4" Vent - 12 sq. in. net free ventilation area

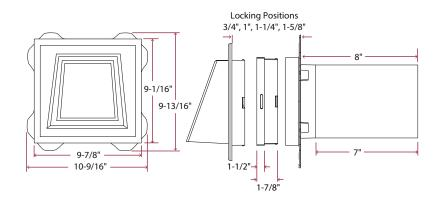




# 6" Hooded Vent

Concealed exhaust flap. Wire screen included. Includes 7" long aluminum tube. 6" Vent - 25 sq. in. net free ventilation area.





# **UL® LISTED ELECTRICAL MOUNT BLOCKS**







Electrical wires can be ugly.
And dangerous. These blocks
allow for an electrical connection to
be made over the top of the house
wrap for a clean look. Supports fixtures
weighing up to 20 lbs. And UL Listed
means they're extremely safe.

ELECTRICAL BLOCK	
10 per box – White (001) & Paintable (030)	Item # 00 03 1001 ***
1 per box – White (001) & Paintable (030)	Item # 00 03 1110 ***
2 per box – Colors	Item # 00 03 1002 ***
1 per box – Colors	Item # 00 03 1110 ***

JUMBO ELECTRICAL BLOCK – OFFSET			
10 per box – White (001) & Paintable (030)	Item # 00 03 2010 ***		
1 per box – White (001) & Paintable (030)	Item # 00 03 2110 ***		
2 per box – Colors	Item # 00 03 2002 ***		
1 per box – Colors	Item # 00 03 2110 ***		

JUMBO ELECTRICAL BLOCK – CENTERED				
10	0 per box – White (001) & Paintable (030)	Item # 00 03 2011 ***		
1	per box – White (001) & Paintable (030)	Item # 00 03 2111 ***		
2	per box – Colors	Item # 00 03 2022 ***		
1	per box – Colors	Item # 00 03 2111 ***		

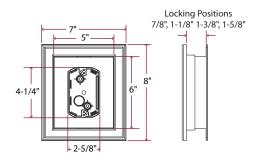
SUPER JUMBO ELECTRICAL BLOCK	
4 per box – White (001) & Paintable (030)	Item # 00 03 3011 ***
1 per box – White (001) & Paintable (030)	Item # 00 03 3111 ***
1 per box – Colors	Item # 00 03 3001 ***

<sup>\*\*\*</sup> Indicates color numbers.

# **Electrical Block**

With UL listed 18 cu. in. outlet box.



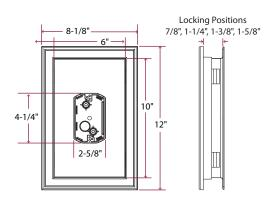


# **Jumbo Centered**

For larger coach lamps and smaller electrical and water meters With UL listed 18 cu. in. outlet box.



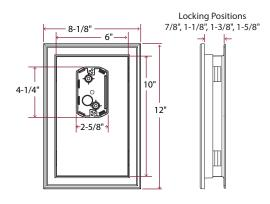




# **Jumbo Offset**

With UL listed 18 cu. in. outlet box.

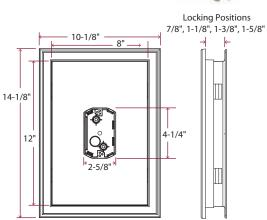




# **Super Jumbo**

For larger coach lamps and smaller electrical and water meters







Raised Panel Shutters, Midnight Blue (166) • 6" Flat Panel Window Header, Light Grey (016) • Designer Gable Vent, Light Grey (016)

Louver Shutters, Bordeaux (167) • 6" Flat Panel Window Header, White (001) • Rectangle Gable Vent, White (001)

# **Gable Vents**

From protection to performance to style, these vents have it all. Their wood grain finish and sharp distinctive features provide exquisite architectural detail, while their double baffle design provides added protection from the elements. And with the most styles, sizes and colors in the industry, it's no wonder they've become the industry benchmark.



Round



**Half Round** 



**Round Top** 



Oval



Octagon



Rectangle & Square



**Designer with Keystone** 



Designer



Triangles



Keystone





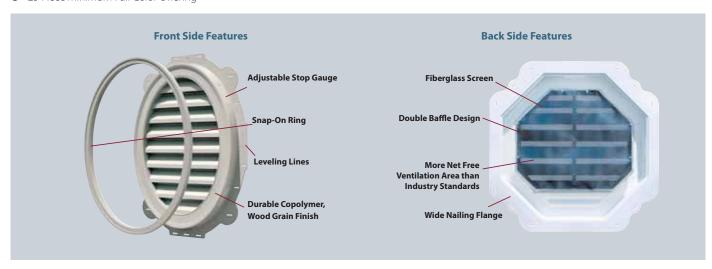


ltem#		Outside Dimension (outside ring)	Depth	Net Free Vent. Area	Locking Positions	Can Use Keystone*	Color	
Round Top								
14" x 22"	00 44 1422 ***	16"x 24"	2-3/16"	50 sq. in.	1/2", 3/4", 1", 1-1/4"	<b>√</b>	<b>A</b> •	
22" x 32"	00 44 2232 ***	22"x 32"	2-3/16"	70 sq. in.	1/2", 3/4", 1", 1-1/4"	✓	<b>A</b> •	
Oval								
21" x 27"	00 42 2127 ***	21"x 27"	2-3/16"	57 sq. in.	3/4", 1", 1-1/4", 1-1/2"	✓	<b>A</b> •	
Octagon								
18"	00 40 0018 ***	18" width	2"	26 sq. in.	3/4", 1", 1-1/4", 1-1/2"			
22" - Insulated	00 40 0022 ***	22" width	2"	54 sq. in.	3/4", 1", 1-1/4", 1-1/2", 1-5/8"	✓		
27"	00 40 0027 ***	27" width	2"	81 sq. in.	3/4", 1", 1-1/4", 1-1/2"	/	<b>A</b> •	
32"	00 40 0032 ***	32" width	2"	110 sq. in.	3/4", 1", 1-1/4", 1-1/2"	✓	<b>A</b> •	
Round								
18"	00 41 0018 ***	18" diameter	2"	26 sq. in.	1/4", 1/2", 3/4", 1", 1-1/4"			
22" - Insulated	00 41 0022 ***	22" diameter	2"	50 sq. in.	3/4", 1", 1-1/4", 1-1/2", 1-5/8"	✓		
36"	00 41 0036 ***	36" diameter	2"	140 sq. in.	3/4", 1", 1-1/4", 1-1/2"	✓	<b>A</b> •	
Half Round								
34" x 22"	00 43 2234 ***	22-1/8" x 34-1/4"	2-1/8"	100 sq. in.	3/4", 1", 1-1/4", 1-1/2"	✓		
Rectangle / Square								
18" x 24" Classic Style	00 45 2401 ***	20-1/4"x 26-1/4"	2-3/16"	63 sq. in.	1/2", 3/4", 1", 1-1/4"	✓	<b>A</b> •	
Insulated:								
12" x 12"	00 46 1212 ***	14-1/4"x 14-1/4"	1-3/4"	38 sq. in.	1/2", 3/4", 1", 1-1/4", 1-5/8"			
12" x 12" - White 5-pack	00 46 1205 001	14-1/4"x 14-1/4"	1-3/4"	38 sq. in.	1/2", 3/4", 1", 1-1/4", 1-5/8"			
12" x 18"	00 45 1218 ***	14"x 20"	1-3/4"	36 sq. in.	1/2", 3/4", 1", 1-1/4", 1-5/8"			
12" x 18" - White 5-pack	00 45 1805 001	14"x 20"	1-3/4"	36 sq. in.	1/2", 3/4", 1", 1-1/4", 1-5/8"			
18" x 24"	00 45 1824 ***	20-1/4"x 26"	1-3/4"	140 sq. in.	1/2", 3/4", 1", 1-1/4", 1-5/8"			
18" x 24" - White 5-pack	00 45 2405 001	20-1/4"x 26"	1-3/4"	140 sq. in.	1/2", 3/4", 1", 1-1/4", 1-5/8"			
24" x 30" Classic Style	00 45 2430 ***	26-1/4"x 32-1/4"	2-1/4"	97 sq. in.	1/2", 3/4", 1", 1-1/4", 1-1/2", 1-5/8"	✓	<b>A</b> •	
Designer Series								
30" Designer Round with Keystones	00 41 0030 ***	30" diameter	2-1/8"	50 sq. in.	1/4", 1/2", 3/4", 1", 1-1/4"			
28" Designer Round without Keystones	00 41 0028 ***	28-1/4" diameter	2-1/8"	50 sq. in.	3/4", 1", 1-1/4", 1-1/2"			

<sup>\*\*\*</sup> Indicates color numbers.

\*Modifications need to be made in the field for a keystone to fit except for: 22" Octagon, 22" Round, 22" x 34" Half Round vents.

- Full Color Offering No Minimum
- ▲ 24 Stock Colors + Paintable
- 25 Piece Minimum Full Color Offering



# **SPECIALTY GABLE VENTS**

Only available in White (001) and Paintable (030).

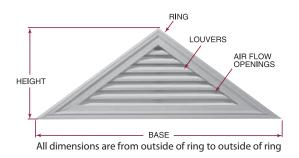
	Item#	Pitch	Outside Dimension (outside ring)	Depth	Net Free Vent. Area	Locking Positions
riangle						
Triangle – 14-1/2" x 74"	00 47 0404 ***	4/12	14-1/2" x 74"	2-1/8"	56	5/8", 7/8", 1-1/8", 1-3/8"
Triangle – 17" x 70-1/2"	00 47 0505 ***	5/12	16-7/8" x 70-1/2"	2-1/8"	74	5/8", 7/8", 1-1/8", 1-3/8"
Triangle – 18" x 72-1/2"	00 47 0605 ***	6/12	18-1/8" x 72-1/2"	2-1/8"	61	5/8", 7/8", 1-1/8", 1-3/8"
Triangle – 20-1/2" x 70-1/2"	00 47 0706 ***	7/12	20-1/2" x 70-1/2"	2-1/8"	81	5/8", 7/8", 1-1/8", 1-3/8"
Triangle – 21" x 62-1/2"	00 47 0806 ***	8/12	20-3/4" x 62-1/2"	2-1/8"	69	5/8", 7/8", 1-1/8", 1-3/8"
Triangle – 23"x 62"	00 47 0907 ***	9/12	23-1/8" x 61-3/4"	2-1/8"	89	5/8", 7/8", 1-1/8", 1-3/8"
Triangle – 23" x 56"	00 47 1007 ***	10/12	23-3/8" x 56"	2-1/8"	77	5/8", 7/8", 1-1/8", 1-3/8"
Triangle – 26" x 56"	00 47 1108 ***	11/12	25-3/4" x 56-1/4"	2-1/8"	96	5/8", 7/8", 1-1/8", 1-3/8"
Triangle – 26" x 52"	00 47 1208 ***	12/12	26" x 52"	2-1/8"	88	5/8", 7/8", 1-1/8", 1-3/8"
Triangle – 17" x 34"	00 47 1204 ***	12/12	17" x 34-1/8"	2-1/8"	19	5/8", 7/8", 1-1/8", 1-3/8"

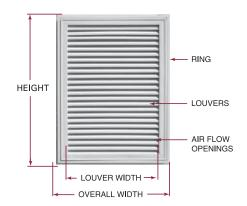
# **SPECIALTY GABLE VENTS**

Only available in White (001) and Paintable (030). Heights are available in specified increments based on the number of louvers. Rectangular and square vents available in virtually any width from 12" to 96". Locking Positions 5/8", 7/8", 1-1/8", 1-5/8"

Specialty Vents are non-returnable.

How to Figure Net Free Ventilation Area for Rectangle/Square Vents  NFVA = (Width - 7.12) x (.70) x (Louvers - 1)  Example: 34" (W) x 42" (H) Vent				
34.00 	Outside width Ring & frame width Width of one louver (air flow opening)			
26.88 x.70 18.82	Height of one air flow opening Area of one air flow opening (in sq. in.)			
16 <u>-1</u> 15	Number of louvers Uppermost louver does not provide air flow			
18.82 <u>x 15</u> 282.30	Area of one air flow opening (in sq. in.) Number of air flow openings Net free ventilation area (in sq. in.)			











# **Roof Ventilation**

Mother nature is tough. That's why our roof ventilation is tougher. The durable copolymer construction makes it crush-proof and uncommonly strong and reliable. Its self-aligning, interlocking ends provide quick alignment and ensure that no weather or insects can enter between venting units.







**CAPMASTER** 

Item # 00 07 0007 \*\*\* Packaged one per box Colors: Dark Grey (018), Light Grey (017), Black (002), Brown (010) Use for all 3" & 4" vent pipes. Adapts to all roof pitches from 3/12 to 12/12.

### 11" RIDGEMASTER® PLUS

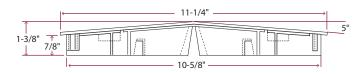
Item # 00 07 1100 002

40 lineal ft./box (ten 4' pieces)-18 boxes/skid.

For roof pitches from 3/12 to 12/12.

The added pitch shows more shingle profile and less vent opening. Easily adapts to a Peak Vent or Flash Vent.

Internal baffle engineered to keep snow and rain from entering.



### 9" RIDGEMASTER® PLUS

Item # 00 07 0900 002

40 lineal ft./box (ten 4' pieces)-18 boxes/skid.

For roof pitches from 3/12 to 12/12.

The added pitch shows more shingle profile and less vent opening. Easily adapts to a Peak Vent or Flash Vent.

Internal baffle engineered to keep snow and rain from entering.



### 9" HIPMASTER®

Item # 00 07 0911 002 40 lineal ft./box (ten 4' pieces)-18 boxes/skid.

For 9" Hip.

The triple baffle system's engineered to keep blowing rain and snow from entering.

Can be joined with RidgeMaster Plus.

### 11" HIPMASTER®

Item # 00 07 1111 002

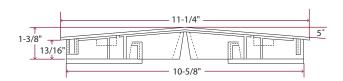
40 lineal ft./box (ten 4' pieces)-18 boxes/skid.

For roof pitches from 3/12 to 12/12.

The triple baffle system's engineered to keep blowing rain and snow from entering.

Can be joined with RidgeMaster Plus.





#### **HOW TO FIGURE PROPER VENTILATION**

- Industry Standard for Proper Ventilation: 1 sq. ft. of ventilation for every 300 sq. ft. of attic space with 50% in ridge and 50% in soffit.
- RidgeMaster Plus and HipMaster: 12.228 sq. in. per linear foot—Net Free Ventilation Area

#### **EXAMPLE: 2,000 SQ. FT. ATTIC**

- $40' \times 50' = 2,000 \text{ sq. ft. attic.}$
- 2000 sq. ft./300 sq. ft. = 6.67 sq. ft. (total ventilation req.)
- 6.67 x 144 = 960 sq. in. (conversion to inches)
- 960 sq. in. = 480 sq. in. (ridge) + 480 sq. in. (soffit)
- A 50' ridge with RidgeMaster installed equals approximately 600 sq. in. of ventilation. More than industry standards.

<sup>\*\*\*</sup> Indicates color numbers.

**COLOR PROGRAM** 

Color Program: Louver and Raised Panel Only

Louver and Raised Panel Standard sized shutters can be produced in any color that Mid-America manufactures. This program is designed to provide color options on large scale projects. The lead time is 4 weeks and orders are noncancelable and non-returnable. 25 pair minimum.

The upcharge per category is based off a net price:

25 - 50 pair	50%
51 - 99 pair	40%
100 - 249 pair	30%
250+ pair	20%

Custom

Color Program: Standard Louver and Panel shutters can be produced in a custom color. Minimum order size of 100 pairs per color, per size. Different size shutters or colors cannot be combined to achieve the minimum order. Custom color orders have a 10 week lead time. Orders are non-cancelable and nonreturnable. Additional charges apply. Call Customer Service for a quote.

# **SPECIALTY SHUTTERS:**

LOUVER, RAISED PANEL, BOARD-N-BATTEN, AND COMBINATION

001, 002, 004, 008, 009, 010, 018, 023, 027, 028, 036, 078, 117, 122, 166, 167 and paintable (030)

# MOUNT BLOCK UTILITY VENT COLOR PROGRAM

- Available in our full color offering. Ask to see color key chain for selection.
- · All Mount Blocks and Utility Vents including Standard, Water Management, Insulated.
- FoundationMaster is available in the 24 stock colors plus paintable. \*Available in our full color offering with a 3 box minimum.

#### WINDOW AND DOOR TRIM

Headers, Door Surrounds, and Pilasters

**18 colors:** 001, 002, 004, 008, 009, 010, 018, 023, 027, 028, 034, 036, 078, 117, 122, 123, 166, 167 and paintable (030).

- Standard and specialty header widths can be combined to reach the 25 piece minimum for any color outside of the stock program.
- Header styles (6" Flat, 6" Dentil, 9"Flat and 9" Dentil) cannot be combined to reach the 25 piece minimum.
- Non-stock colors have a 4 week lead time, are non-cancelable and nonreturnable.
- Flat panel header 128" width, custom widths over 144" and headers with end caps over 73" are only available in White (001), Bright White (117), White (123) and Paintable (030).
- Scallop and Square Exterior Dentil trim available in full color offering with a 4 box minimum (32 lineal ft).

#### **DENTIL TRIM**

9 Colors: 001, 002, 008, 023, 028, 034, 078, 117, 123, and paintable (030). Also available in our full color offering with a 4-box minimum. No minimum required on corners or end caps.

#### GABLE VENT COLOR PROGRAM

**24 Colors:** 001, 002, 008, 011, 012, 013, 016, 020, 021, 023, 028, 034, 045, 048, 049, 069, 078, 082, 085, 089, 095, 097, 117, 123, and Paintable (030).

Cannot combine different vents or colors to equal the 25 piece minimum. Specialty Gable Vents are only available in White (001) and Paintable (030).

Standard Lead Time: 10 Business Days

	Full Color Offering No Minimum	24 Stock Colors + Paintable	25 Piece Minimum Full Color Offering
Round Top			
14" x 22"		•	•
22" x 32"		•	•
Oval			
21" x 27"		•	•
Octagon			
18"	•		
22"	•		
27"		•	•
32"		•	•
Round			
18"	•		
22"	•		
36"		•	•
30" Round w/ Keystones		•	•
28" Round w/o Keystones		•	•
Half Round			
34" x 22"	•		
Rectangle / Square	<u> </u>		
12" x 12" Square	•		
12" x 18" Rectangle	•		
18" x 24" Classic Style		•	•
18" x 24" Rectangle	•		
24" x 30" Classic Style		•	•



# Shutter Colors\*

Paintable 030



PLANT ORIGINATION KEY	Metamora MI	Elkland PA	Latta SC
Standard Shutters			
Board-N-Batten <sup>™</sup>	М		
Louver		Е	
Panel		Е	
Specialty Shutters			
Board-N-Batten <sup>™</sup>	М		
Louver	М		
Panel	М		
Shutter Tops			
14-1/2" Open Louver		Е	
14-3/4" Raised Panel		Е	
12" Raised Panel	М		
14-1/2" Solid		Е	
6" Elliptical		Е	
14-3/4" Transom Top		Е	
12" Transom Top	М		
Window and Door Trim			
Headers		Е	
Header Keystones		Е	
Pilaster Kit for Door Surround		Е	
Dentil Trim		Е	
Gable Vents			
Standard Vents		Е	
Gable Vent Keystones		Е	
Specialty Vents	М		
Mount Blocks			
All Mount Blocks		Е	
Utility Vents			
FoundationMaster <sup>®</sup>		Е	
Animal Guards		Е	
Master Exhaust Vent		Е	
Master Intake/Exhaust Vent		Е	
Classic Hooded Vent		Е	
Accessories			
Decorative Hinge & S-Hook		Е	
Shutter-Lok <sup>®</sup>	M/E	M/E	
Painted Steel Screws	M/E	M/E	
Mini Shutters	М		
Ferrules		E	
Roof Ventilation	М		
SturdiMount®			L

<sup>\*</sup> All mount blocks are available in full color offering (250+ colors). Actual colors may vary from printed representations.



MidAmericaComponents.com Customer Service: 800-521-8486 Fax: 888-459-3647

















Item # 0008 1330 000 M3019 12/14